
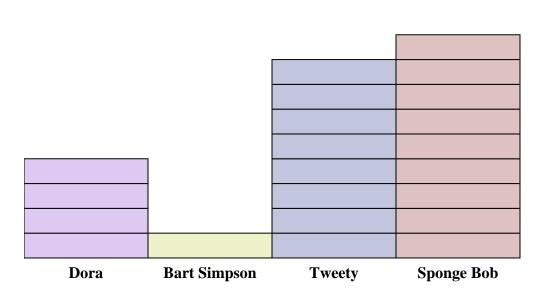
A toy company asked its customers which cartoon character was their favorite. They recorded the results in the bar graph below. Use their graph to answer the questions.



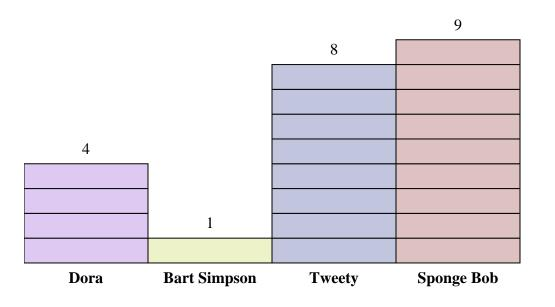
Answers

- 3. _____
- 4.
- 5. _____
- 6. _____
- _
- 10. _____



- 1) How many more people liked Dora than liked Bart Simpson?
- 2) Which character did the largest number of people say was their favorite?
- 3) Which character did the fewest number of people say was their favorite?
- 4) How many people total answered the poll?
- 5) Did fewer people like Sponge Bob or Dora?
- **6)** Did more people like Dora or Tweety?
- 7) Which character did exactly 2 people say was their favorite?
- 8) How many people liked Sponge Bob the best?
- 9) What is the combined number of people who liked Bart Simpson and Tweety?
- **10**) What is the difference in the number of people who liked Sponge Bob and the number who liked Bart Simpson?

A toy company asked its customers which cartoon character was their favorite. They recorded the results in the bar graph below. Use their graph to answer the questions.



- How many more people liked Dora than liked Bart Simpson?
- 2) Which character did the largest number of people say was their favorite?
- 3) Which character did the fewest number of people say was their favorite?
- 4) How many people total answered the poll?
- 5) Did fewer people like Sponge Bob or Dora?
- **6)** Did more people like Dora or Tweety?
- 7) Which character did exactly 2 people say was their favorite?
- 8) How many people liked Sponge Bob the best?
- 9) What is the combined number of people who liked Bart Simpson and Tweety?
- **10)** What is the difference in the number of people who liked Sponge Bob and the number who liked Bart Simpson?

Answers

- 6
- 2 Sponge Bob
 - Bart Simpson
 - 44
- 5. **Dora**
- 6. Tweety
- 7. **Bart Simpson**
 - . 18
- **18**
- 10. **16**